Tower Hamlets Safeguarding Children Partnership



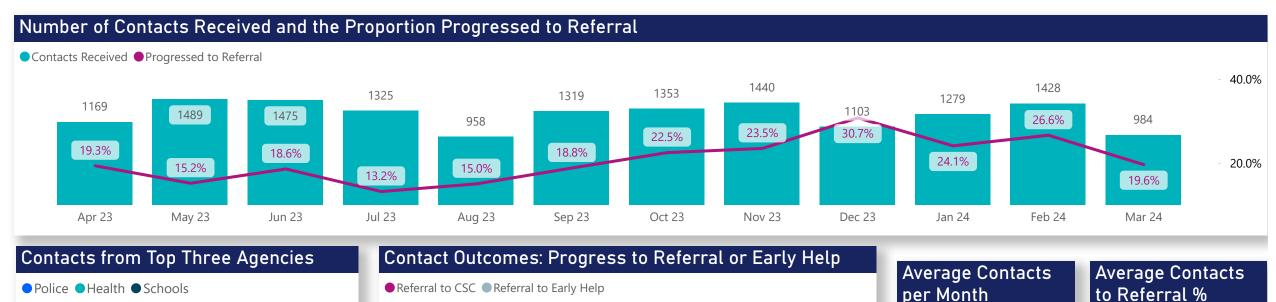
Data Dashboard - Quarter 4 2023/24

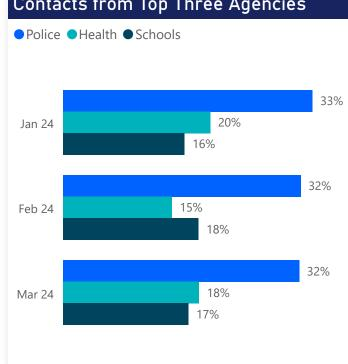
Prepared by: Children's Performance Team (18/04/24)

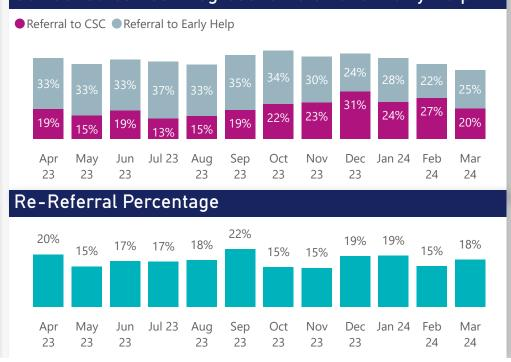
Data Sources: March 2024 MI Scorecard and RP_188 Report (April 2024)

Children Social Care - Contacts and Referrals









Average Contacts per Month 1277

21%

Average Referrals per Month

345

Average Contacts to Early Help %

30%

Average Re-referral %

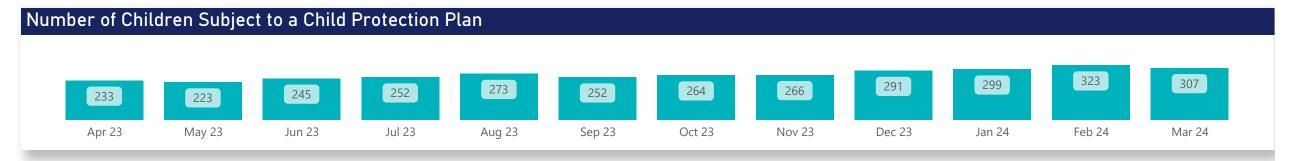
18%

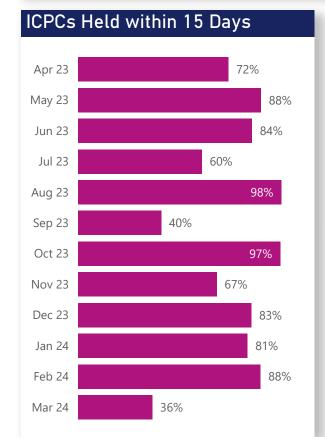
Average Referrals to Assessment %

90%

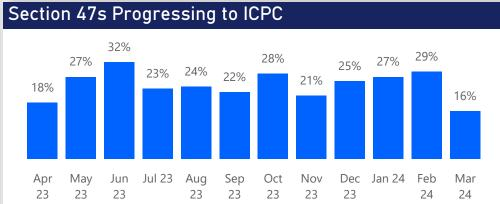
Children Social Care - Child Protection











Proportion of ICPC and RCPC Quorate i.e. 3 or more agencies present

100% 99% 99% 98% 99% _{96%} 97% 97% 97% 97% 88% 88% 80%

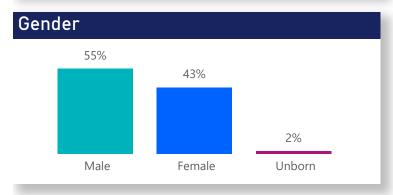
Apr May Jun Jul Aug Sep Oct Nov Dec Jan Feb Mar 23 23 23 23 23 23 23 23 24 24

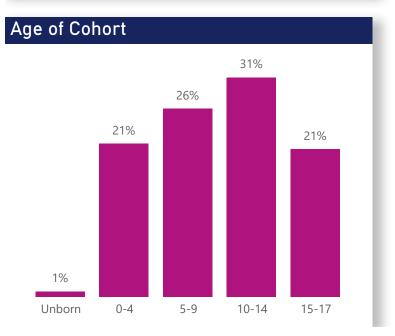
Average CP Plans per Month	Section 47 to ICPC Average	
269	24%	
Average Second or Subsequent Plan	Average % Quoracy ICPC and RCPC	
13.7%	96%	

Children Social Care - Plans: Gender and Age

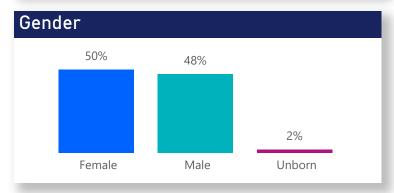


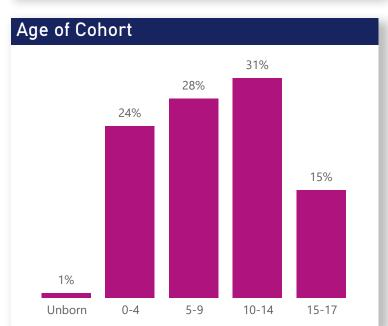




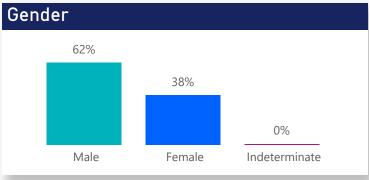


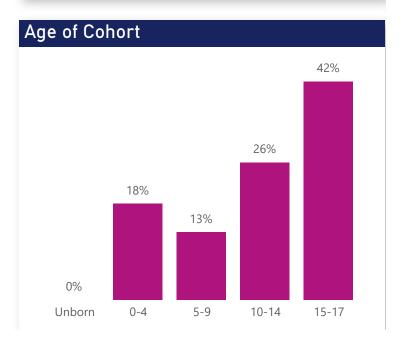












Children Social Care - Plans: Ethnicity Disproportionality

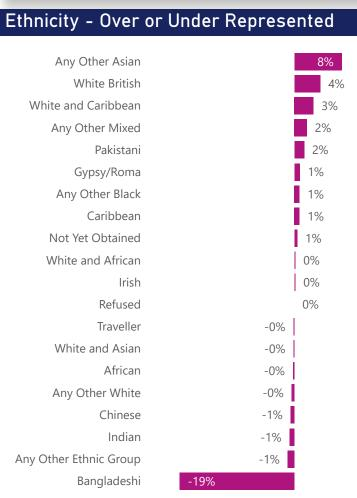


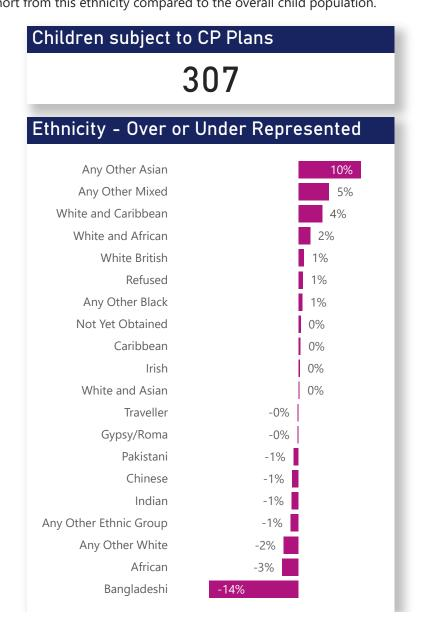
The graphs below show the ethnicity for each Children's Social Care cohort and how it differs from the overall child (0-17) population by ethnic group from the 2021 Census (Data Source: ONS).

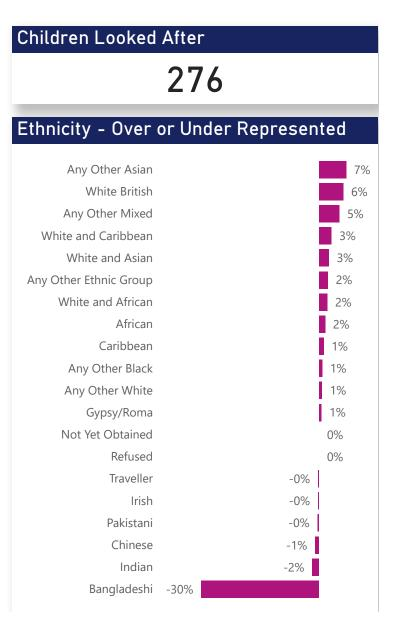
A positive difference shows there are more children in the Social Care cohort from this ethnicity group compared to the overall child population.

A negative difference shows there are less children in the Social Care cohort from this ethnicity compared to the overall child population.









Children Social Care - Plans: Ethnicity Groups

The ONS data set is the overall child (0-17) population by ethnic group from the 2021 Census (Data Source: ONS).



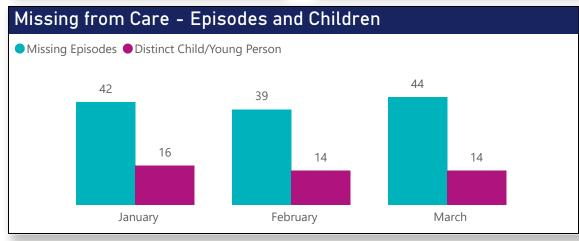
Ethnicity Name	ONS Proportion	CIN Plan Cohort	CIN Plan %	CP Plan Cohort	CP Plan %	CLA Cohort	▼ CLA %
Bangladeshi	58.5%	311	39.0%	137	44.6%	78	28.3%
White British	11.5%	127	15.9%	38	12.4%	49	17.8%
African	6.8%	52	6.5%	13	4.2%	23	8.3%
Any Other Asian	1.4%	75	9.4%	34	11.1%	23	8.3%
Any Other Mixed	2.8%	39	4.9%	23	7.5%	22	8.0%
Any Other Ethnic Group	3.5%	19	2.4%	7	2.3%	16	5.8%
White and Asian	2.6%	19	2.4%	8	2.6%	14	5.1%
White and Caribbean	1.9%	41	5.1%	17	5.5%	14	5.1%
Any Other White	3.6%	25	3.1%	4	1.3%	12	4.3%
White and African	1.1%	10	1.3%	9	2.9%	9	3.3%
Any Other Black	1.4%	18	2.3%	6	2.0%	6	2.2%
Caribbean	1.0%	15	1.9%	4	1.3%	6	2.2%
Gypsy/Roma	0.1%	8	1.0%	0	0.0%	2	0.7%
Pakistani	1.1%	22	2.8%	1	0.3%	2	0.7%
Chinese	1.0%	3	0.4%	0	0.0%	0	0.0%
Indian	1.7%	7	0.9%	2	0.7%	0	0.0%
Irish	0.1%	2	0.3%	1	0.3%	0	0.0%
Not Yet Obtained	0.0%	4	0.5%	1	0.3%	0	0.0%
Refused	0.0%	0	0.0%	2	0.7%	0	0.0%
Traveller	0.0%	0	0.0%	0	0.0%	0	0.0%
Total	100.0%	797	100.0%	307	100.0%	276	100.0%

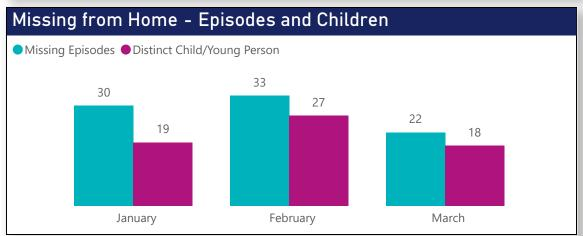
Exploitation: Missing Episodes and Young People



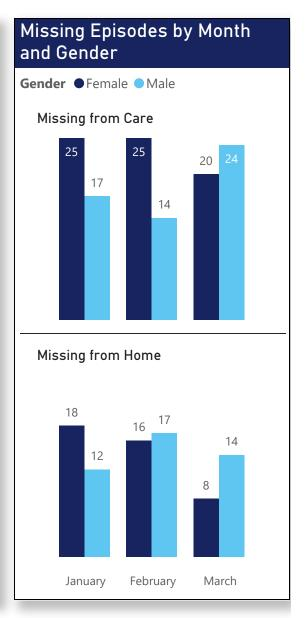
Total Missing Episodes
210

Total Children & Young People





Ethnicity	Missing	Missing	Total
Lumerty	from Care	from Home	iotai
		1.18%	0.48%
African	6.40%	3.53%	5.24%
Any Other Asian Background	10.40%	2.35%	7.14%
Any Other Black Background		3.53%	1.43%
Any Other Ethnic Group		4.71%	1.90%
Any Other Mixed Background	6.40%	10.59%	8.10%
Bangladeshi	30.40%	36.47%	32.86%
Caribbean		8.24%	3.33%
Indian		1.18%	0.48%
Pakistani	0.80%		0.48%
Somali	12.00%	7.06%	10.00%
White - British	9.60%	8.24%	9.05%
White - Irish		3.53%	1.43%
White & Asian	2.40%		1.43%
White & Black African	8.00%	5.88%	7.14%
White & Black Caribbean	13.60%	3.53%	9.52%



Exploitation: Missing from Care



Missing Episodes

Total Missing Episodes

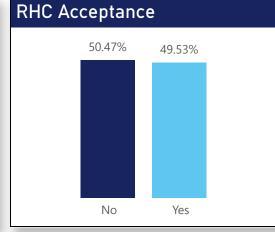
125

Total Children & Young People

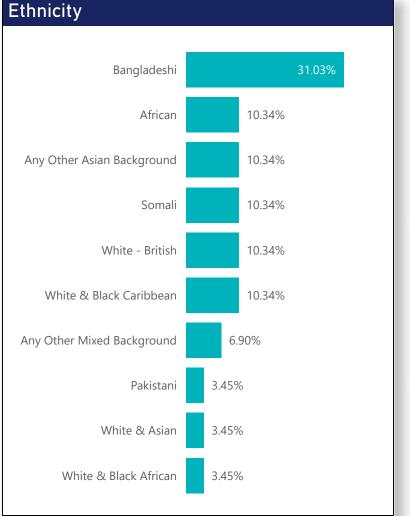
29

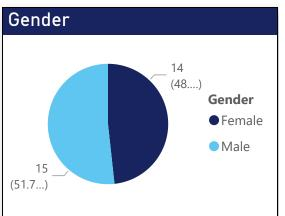
Missing Episodes from Care and Missing Young People Missing Episodes Distinct Child/Young Person 42 39 44 16 14 14 March

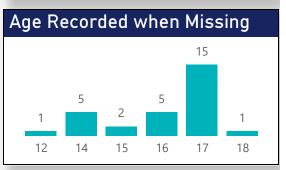


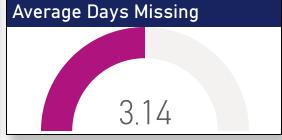


Children and Young People









Exploitation: Missing from Home

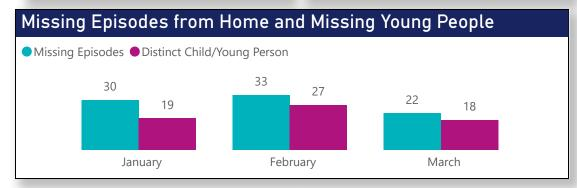


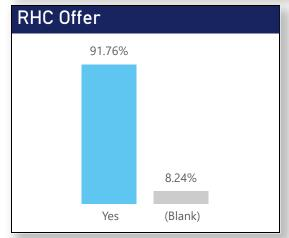
Missing Episodes

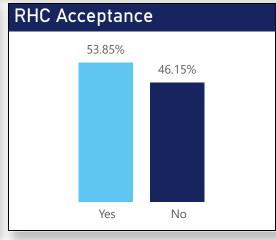
Total Missing Episodes

85









Children and Young People

